

### Market Movement from 25th Apr 2022 to 30th Apr 2022.

- This week was roller coaster week for NY July future. NY May future expires and total trade shifted to July future.
- Huge on call sale and rumor of India is going to ban cotton export surged July future and limit up close on Wednesday and Thursday ultimately NY July gained 978 points during the week and 291 points monthly. NY July December inverse widened to 2356 points.
- US Export sale was 134,000 for current year and 50,000 for next marketing year. Shipment yet legging behind near 390,000 bales a week. To meet the USDA target, US need to ship nearly 468,000 bales weekly.
- Indian mills are not interested to buy at higher rate but short supply has forced them to buy limited quantities daily. Which is supporting current rate. Ginners and stockiest also wants to book profit. So, despite higher MCX or NY, liquidity in market is good.
- Textile Ministry of India has clarified that these is no proposal to put ban on cotton or yarn export but rumor has given chance to speculators.
- Indian rupee consolidated from 76.70 to 76.25 Rs per USD.



# GUJCOT TRADE ASSOCIATION WEEKLY REPORT 30-Apr-2022

Global

## US Weekly Export Sales

- Net UPLAND sales of 121,100 RB for 2021/2022 were up noticeably from the previous week and up 19 percent from the prior 4-week average.
- Increases primarily for China (61,400 RB, including decreases of 7,600 RB), Vietnam (25,300 RB, including 1,700 RB switched from China, 700 RB switched from South Korea, and 500 RB switched from Japan), India (12,700 RB, including decreases of 5,500 RB), Pakistan (11,600 RB), and Turkey (4,700 RB), were offset by

US Export Sales	21-Apr-2022			
Marketing Year 2021-22				
Upland Gross Sales	1,36,000			
Cancellation	14,800			
Net Upland Sales	1,21,200			
PIMA Gross Sales	13,000			
Cancellation	0			
Net PIMA Sales	13,000			
Total Gross Sales	1,49,000			
Total Cancellation	14,800			
Total Net Sales	1,34,200			
Shipme	nts			
UPLAND	3,86,000			
PIMA	4,400			
Total Shipment	3,90,400			
Marketing Yes	ar 2022-23			
Net Upland Sales	49,500			
Net PIMA Sales	500			
Total Net Sales	50,000			
All Figures in US	Running Bale			

reductions for Ecuador (600 RB), South Korea (400 RB), Japan (300 RB), and Colombia (100 RB).

- Net UPLAND sales of 49,500 RB for 2022/2023 primarily for El Salvador (28,800 RB), Honduras (11,400 RB), Peru (5,100 RB), Guatemala (4,500 RB), and Vietnam (4,400 RB), were offset by reductions for China (11,200 RB).
- UPLAND Exports of 386,000 RB were up 5 percent from the previous week and 4 percent from the prior 4-week average.
- The destinations were primarily to China (117,900 RB), Vietnam (67,400 RB), Pakistan (57,600 RB), Turkey (43,300 RB), and Mexico (17,500 RB).
- Net sales of PIMA totaling 13,000 RB were up noticeably from the previous week and from the prior 4-week average.
- Increases were reported for China (10,300 RB), Vietnam (1,700 RB), India (700 RB), Colombia (200 RB), and Malaysia (100 RB).
- Net PIMA sales of 500 RB for 2022/2023 were reported for Japan (300 RB) and Peru (200 RB).
- PIMA Exports of 4,400 RB were down 70 percent from the previous week and 69 percent from the prior 4-week average.
- The destinations were primarily to Peru (2,000 RB), China (1,600 RB), Vietnam (400 RB), Turkey (200 RB), and Bangladesh (100 RB).



WEEKLY REPORT 30-Apr-2022

Gujarat Spot Rate Weekly Changes						
Variety	Staple Length	Mic.	23-04-22	30-04-2022	Change	Change (in Per.)
Charles C		2.0	02.050	05 500	W/W	W/W
Shankar 6	29mm	3.8	93,950	95,500	1,550	1.62%
V-797	7 13% Trash		49,692	50,250	558	1.11%
MCX Spot Rat	MCX Spot Rate		45,110	45,940	830	1.81%
USD-INR Exchange		76.34	76.43	0.09	0.12%	

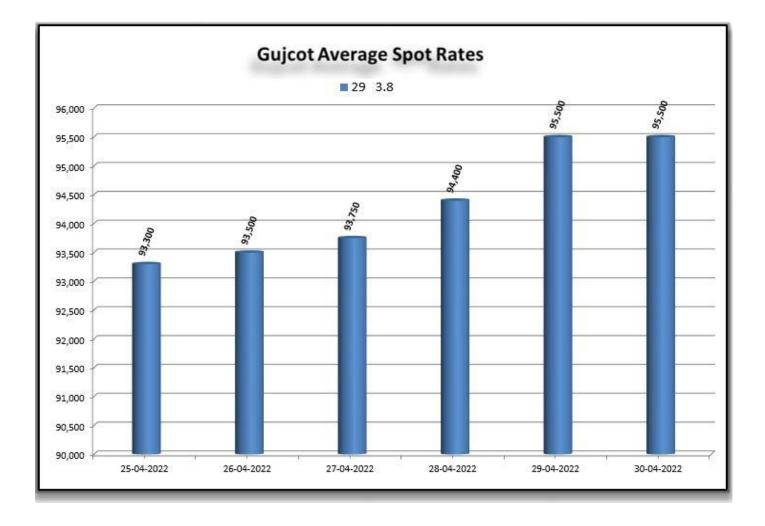
Average Rate of Last week							
		Mic.	Price	Range			
Variety	Staple Length		Low	High	Average Of 6 Days		
Shankar 6	29	3.8	93,300	95,500	94,325		
Shankar 6	28.5	3.7	No Quote	No Quote	No Quote		
Shankar 6	28	3.6	No Quote	No Quote	No Quote		
Shankar 6	27	3.2	No Quote	No Quote	No Quote		
Shankar 6	26	3.0	No Quote	No Quote	No Quote		
V-797	13% Trash	•	48,150	50,250	49,225		
MCX Spot Rate			44,670	45,940	45,295		
USD Exchange Rate			76.43	76.69	76.52		

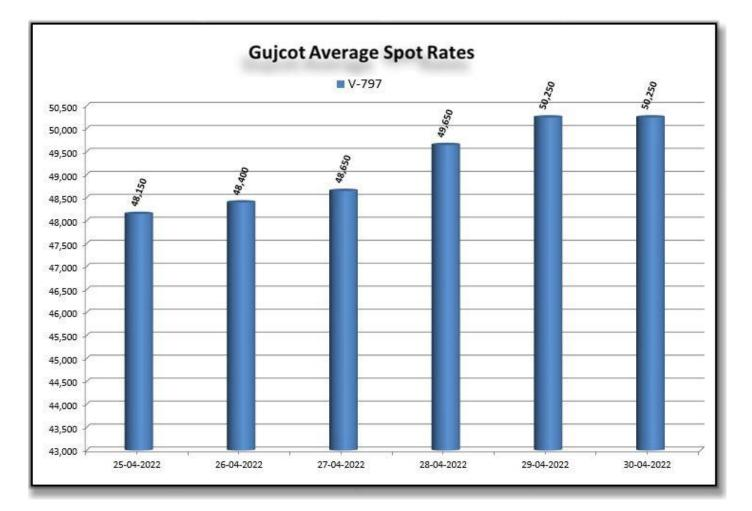
Rate Of Last Week						
Date	29 3.8	V-797	MCX Spot Rate	USD-INR Exchange		
25-04-2022	93,300	48,150	44,960	76.69		
26-04-2022	93,500	48,400	44,670	76.58		
27-04-2022	93,750	48,650	44,970	76.53		
28-04-2022	94,400	49,650	45,290	76.48		
29-04-2022	95,500	50,250	45,940	76.43		
30-04-2022	95,500	50,250	45,940	76.43		

Gujaral

WEEKLY REPORT

30-Apr-2022



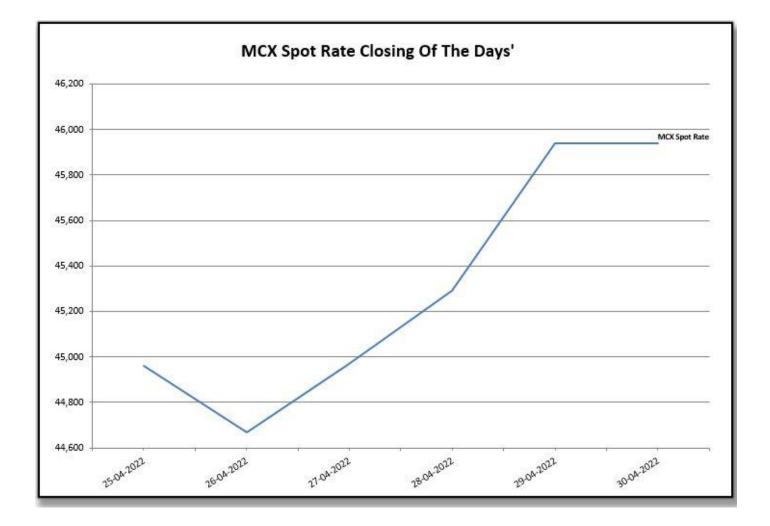


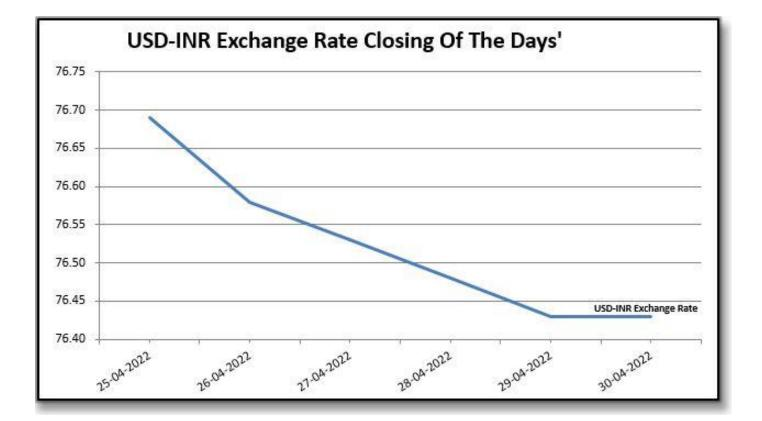


# **GUJCOT TRADE ASSOCIATION**

WEEKLY REPORT

30-Apr-2022



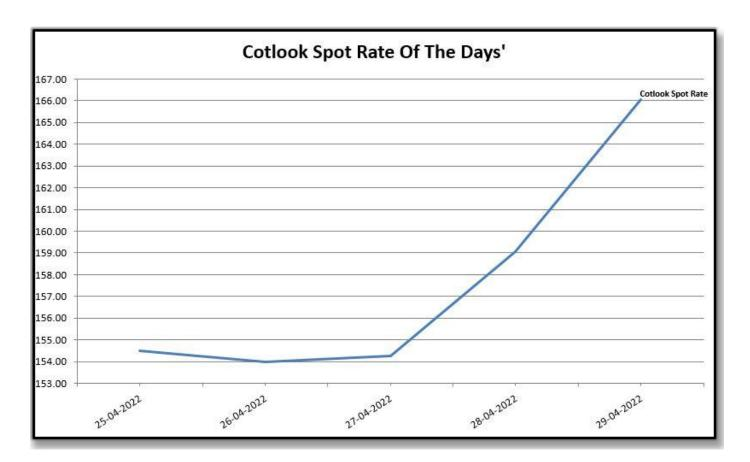


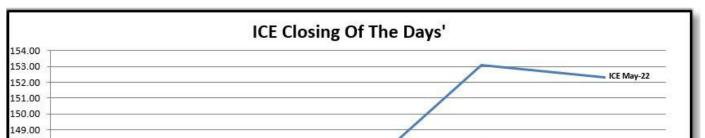
Gujaral

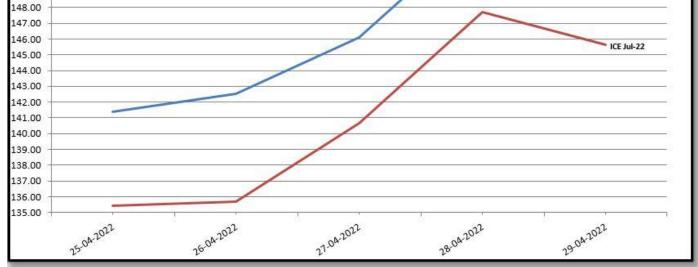
## WEEKLY REPORT

30-Apr-2022

Foreign Indices					
Data	Cotlook	ICE			
Date	Spot Rate	May-22	Jul-22		
25-04-2022	154.50	141.41	135.41		
26-04-2022	154.00	142.53	135.68		
27-04-2022	154.25	146.08	140.68		
28-04-2022	159.05	153.08	147.68		
29-04-2022	166.05	152.33	145.63		





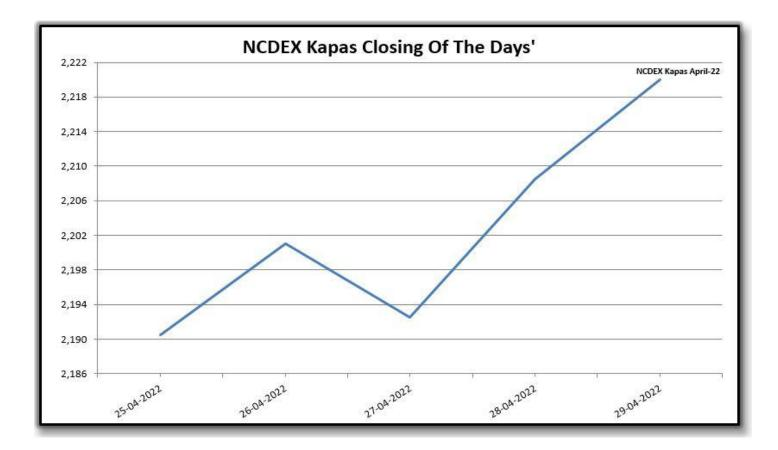


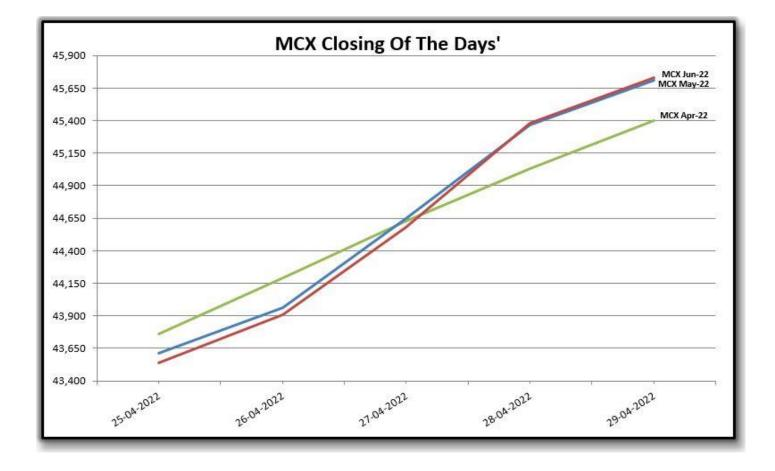
### www.gujcot.com

Gujaral

# WEEKLY REPORT 30-Apr-2022

Indian Indices						
Data	NCDEX Kapas					
Date	April	Apr-22	May-22	Jun-22		
25-04-2022	2190.50	43,760	43,610	43,540		
26-04-2022	2201.00	44,190	43,960	43,910		
27-04-2022	2192.50	44,630	44,650	44,580		
28-04-2022	2208.50	45,030	45,370	45,380		
29-04-2022	2220.00	45,400	45,710	45,730		



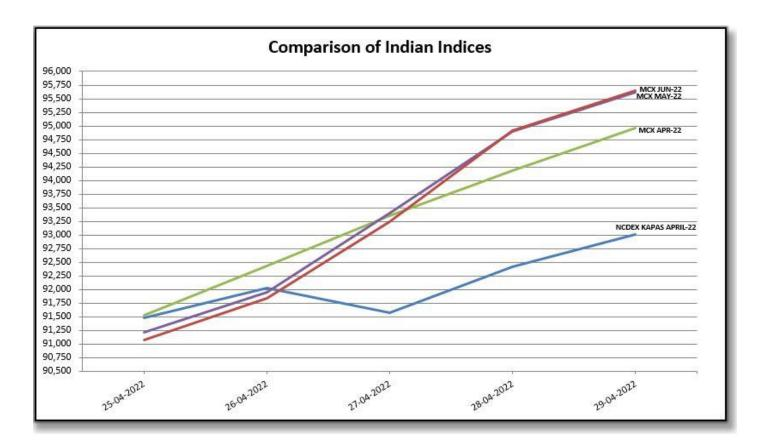


### www.gujcot.com



Indian Indices in Candy Rate						
NCDEX Kapas	МСХ					
April	Apr-22	May-22	Jun-22			
91,475	91,533	91,219	91,073			
92,025	92,432	91,951	91,847			
91,580	93,353	93,394	93,248			
92,417	94,189	94,900	94,921			
93,018	94,963	95,612	95,653			
	NCDEX Kapas           April           91,475           92,025           91,580           92,417	NCDEX Kapas           April         Apr-22           91,475         91,533           92,025         92,432           91,580         93,353           92,417         94,189	NCDEX Kapas         MCX           April         Apr-22         May-22           91,475         91,533         91,219           92,025         92,432         91,951           91,580         93,353         93,394           92,417         94,189         94,900			

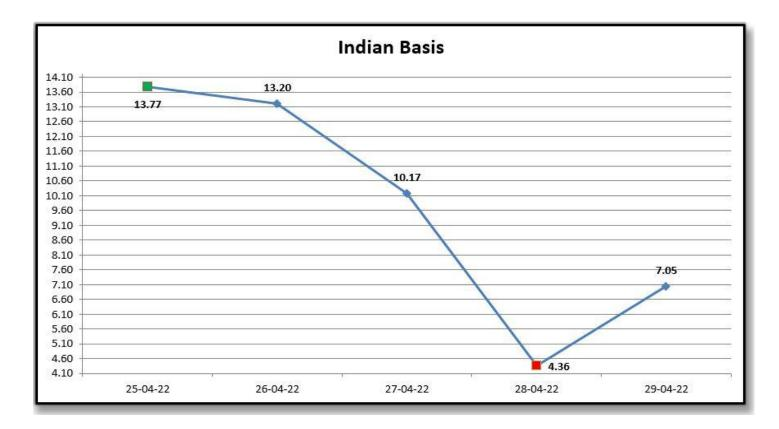
Remark :- For NCDEX Kapas we have taken seed rate 750/20 Kg to convert in Candy.





# GUJCOT TRADE ASSOCIATION WEEKLY REPORT 30-Apr-2022

Indian Basis							
DATE	29 MM	USD-INR	CENTS/LB	ICE MAY	BASIS		
25-04-22	93,300	76.69	155.18	141.41	13.77		
26-04-22	93,500	76.58	155.73	142.53	13.20		
27-04-22	93,750	76.53	156.25	146.08	10.17		
28-04-22	94,400	76.48	157.44	153.08	4.36		
29-04-22	95,500	76.43	159.38	152.33	7.05		





WEEKLY REPORT 30-Apr-2022

### IN THE WEEK AHEAD

- Friday at 2:30 p.m. Central Commitments of Traders
- Monday at 3:00 p.m. Central Crop Progress and Condition
- Thursday at 7:30 a.m. Central Export Sales Report
- Thursday at 11:00 a.m. Central WASDE
- Thursday at 11:00 a.m. Central Crop Production
- Thursday at 2:30 p.m. Central Cotton-On-Call

### One stop solution for all cotton related reports and information.

### Visit <u>https://www.gujcot.com</u>. It's updated every day in real time.

### You can view

- Gujarat Daily Spot Rate at 5:30 pm and Historical Data
- Gujarat Latest Pressing Report and Historical Data
- Daily Weather Report
- Cotton Advisory Board Balance sheet and Area, Production, Yield reports from cotton season 1991-1992 to 2017-2018 estimate available from Menu->Reports
- All Historical Gujcot Weekly Reports Menu->Reports
- All India Cotton Sowing data
- Gujarat Cotton Sowing District wise Report
- US Export Sales Report
- US Crop Progress Report
- China Cotton Auction Update
- International Cotton Indices and Spot Rates.
- USDA WASDE Report
- ICE Cotton On Call Report
- And All other National & International reports and upcoming events

### **Report Sponsors:**

Click on Sponsor's Logo to visit Sponsor's Website







### Report prepared by

Milan Rajpara

Manager

**Gujcot Trade Association**